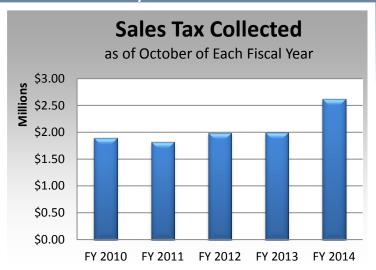
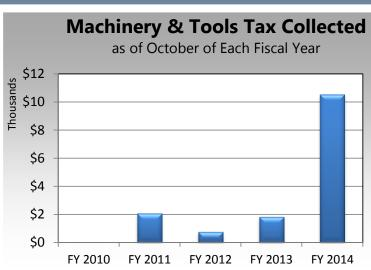
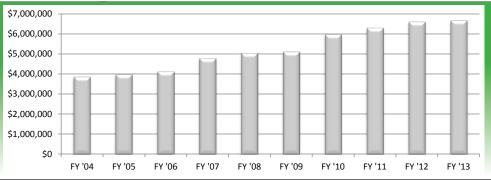
OCTOBER 2013

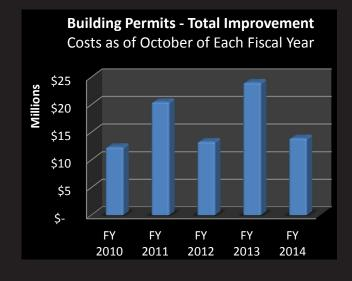
This report shows the status of Danville's key economic indicators as of October in the current fiscal year. Meals Tax collection totals were included this month to highlight the positive growth that has survived recession decline. Sales tax and machinery and tools tax collected are continuing on an upward trend from previous fiscal years, with a more dramatic increase in machinery and tools tax so far this year. Building permits and business license numbers are slow to catch up this month, but as River District investment continues and Main Streetscape comes to an end, we hope to see more improvement and positive change in Danville's economy.

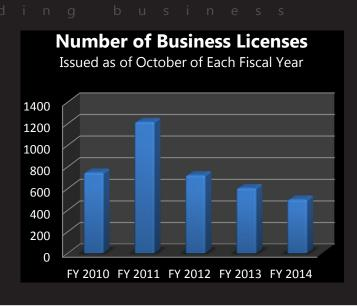


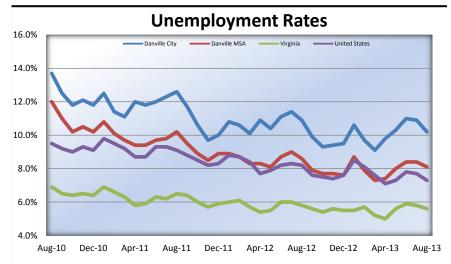














Economic indicators allow economists, public policy makers, financial professionals, investors and others to check the state of the economy. Just as temperature, pulse and heart rate provide indications of a person's health, economic indicators serve as "vital signs" for the state of the economy.* In this document, you will find key pieces of data that will give you a clear view of the City of Danville's economic condition. THIS IS NOT A MARKETING PIECE, BUT RATHER A REPORT CARD ON INDICATORS OF TAXES COLLECTED, BUILDING PERMITS, UNEMPLOYMENT, AND OTHER FACTORS THAT AFFECT THE COMMUNITY POSITIVELY AND NEGATIVELY. - Source: eHow

Company **Business Description** Date of New or **New Jobs** Investment Announcment Expansion (M\$) Zeyuan Flooring International Corp.* Wood flooring manufacturing. Oct-2013 100 \$15 Produces and refurbishes molds used to North American Mold Technology Sept-2013 Ν 120 \$4.35 manufacture tires AllergEase All-Natrual allergy relief loznege May-2013 Ν 150 \$7.5 Japan Tobacco International Leaf Tobacco processing Oct-2009 and Ε 39 \$20 Services* Apr- 2013 Macerata Wheels Custom wheel rim manufacturer. March-2013 N 101 \$8 CBN Secure Technologies, Inc.* High-tech printing, security safeguards for Virginia Mar-2011 and N - '08 55 \$16.6 driver's licenses. Nov-2013 E -'11 & '13 Provides professional services. Norhurst Inc. Sept-2012 Ε 108 \$2.3 **GOK International*** Manufactures furniture. Sept-2012 N/E 300 \$12.5 River District Development, LLC Mixed use medical and commercial center. July-2012 N/E \$14.5 40 American Phoenix Rubber compound supplier to Goodyear. July-2012 Ν 50 \$3 Manufacturer of hybrid vehicle solutions. Hybrid Vehicles of Danville, Inc. May-2012 Ν 150 \$1.5 Virdia Cellulosic sugars and lignin for use in the renewable N Apr-2012 34 \$10 chemicals, bio-energy, and nutrition industries Engineered BioPharmaceuticals, Inc. Oct-2011 Develops dry-powder pharmaceuticals for vaccines. F 100 **GSO** Aviation Repair and overhaul of electro-mechanical and hydraulic Aug-2011 N 15 \$1 aircraft components. Noblis - Center for Applied High High Performance Computing (Cray XMT June-2011 Ν 15 \$2.5 supercomputer). **Performance Computing** Full service contract electronic design and EIT, LLC May-2011 Ε 50 \$5 manufacturing services Manufactures Photovoltaic Building Materials. Oct-2010 372 **US Green Energy** N \$30 Essel Propack America LLC* Toothpaste tubes; printing center Sep-2010 F 0 \$10 **EcomNets** Green information technology and services solutions Apr-2010 Ν 25 \$2 Blue Ridge Fiberboard, Inc. (W.R. Manufactures fiberboard Nov-2009 Ν 88 \$6 Meadows) Riverside Roof Truss, LLC Roof and floor trusses, laminated veneer lumber Jun-2009 F 35 \$1.5 LiFeBATT Lithium Ion Battery Company Ν 5 May-2009 Infinity Global Packaging Provider of branded packaging and packaging solutions Jun-2008 Ε 86 \$1.65 Goodyear Tire & Rubber Co. Aircraft tire and medium radial truck tire manufacturing Jun-2008 F 0 \$115 Com40 (EBI)* Manufactures mattresses and upholstered furniture Feb-2008 Ν 813 \$36.3

*Foreign Owned Companies